



CF 51

Heat and cooling Meter Calculator

The CF 51 is a stand-alone calculator issued from the Itron CF Heat Meter Family and represents a technology step forward in the metering of thermal energy.

Easy to handle, this calculator will turn your investment into benefits.

FEATURES AND BENEFITS

- » Modular Design
- » Plug and Play Communication options boards
- » Bonus calculator
- » Max. demand manager
- » 2 wires

CE type approval certificate: DE-06-MI004-PTB006

Loop 1

Billing Data

Energy

Cooling energy*

Volume

LCD test

External water meter 1/2*

*optional

Applications

Heating, Cooling and Combined, return and supply positioning.

Standards Compliance

- » MID 2014/32/EU Module B+D
- » Env. Class E1, M1 acc. 2014/32/EU
- » OIML R75

Benefits

- » Simple to use
- » Easy reading
- » Upgrade with option boards

Loop 2

Additional Information

Flow rate

Power

Supply temperature

Return temperature

Temperature difference

Operating time

Power peak date + time*

Flow peak date + time*

Temperature peak date + time*

Time in alarm

Temperature alarm

Flow alarm

Overflow alarm

Power supply alarm

Current time + date*

M-Bus primary address

M-Bus secondary address

M-Bus baud rate

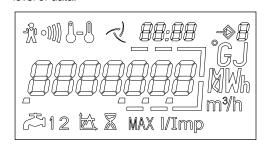
Pulse value water meter ½*

*optional

Multifunctional Display

The multifunctional display facilitates easy reading, providing fast and clear access to the most important billing data. The display enables the diagnosis of failures alarms from a single glance.

The LCD has a long life time and through a push button you get easily access to each level of data.



Loop 3

Fixed Date Reading

Fixed date energy 1...24

Fixed date cooling energy 1...24 *

Fixed date volume 1...24

Fixed date water meter ½ 1...24*

Software version

*optional

CF 51 Energy Calculator		
Metrology exceeds	OIML, EN 1434	
Temperature range	0 180 °C	
Temperature difference	3 160 K	
Temperature sensors	Pt100 or Pt500, 2 wires	
Display	LCD - 7 digits	
Back-up memory	EEPROM	
Power supply (optional)	6 or 12 year Lithium battery - 230 \ power supply by M-Bus	/ main power supply or
Protection class	IP64	
Environmental class	Env. Class E1, M1 acc. 2014/32/EU	121111
Ambient temperature	5 55 °C	
Pulse value (programmable)	1/2.5/10/25/100/250/1000L	
Optical interface	EN 13757 / M-Bus protocol	
Option Boards Characteris	tics	

M-Bus		
Standard reference	EN 1434-3	ALMANDA CONTRACTOR
Baud rate	300 to 2400 baud	
Data in standard mode	Energy, Volume, Flow, Temperatures (supply, return, difference), Time in error, Operation time, Date and time, Volume of water meters 1&2, Firmware version	

Pulse Inputs for 2 water meters

Pulse value (independent per input) 1 / 2.5 / 10 / 25 / 100 / 250 / 1000L/imp Pulse detection Contact closed $R \le 500 \Omega$ Contact opened $R \ge 100 \text{ k}\Omega$

Maximum frequency: 10Hz

Energy and Volume Pulse output

Pulse value Repetition of display

Energy from 1KWh to 1MWh Volume from 10 L to 1 m³

LON application

Transceiver TP/FT-10 Transmission speed 78 Kb/s

Radio Applications

Compatibilty AnyQuest radio walk-by system EverBlu radio fixed network system Frequency 433 MHz Protocol Radian open protocol

GPRS Modem with integrated M-Bus-Master (option)

GPRS specifications Quad Band GSM 850/900/1800/1900MHz GPRS datatransfer via SMS, E-Mail, FTP client, http client M-Bus Master (option) EN 13757-2/-3, 300/2400 Baud, 8 unit loads

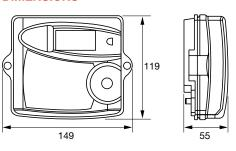
Modbus

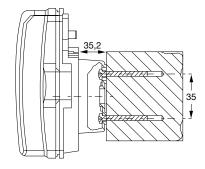
Mode 2 wires, Differential Half-Duplex Baudrate / Data 2400, 4800, 9600, 19200 bits/s Format 8 data bit 1 stop bit no parity 3,6 V-12V DC from CF heat meter Power supply

Power supply by M-Bus (Board 6)

Current consumption 2 unit loads = 3mA (M-Bus master / pemanent load)

DIMENSIONS





Wall mounting

OPTION BOARDS

The CF 51 is pre-equipped for communication. Different option boards can be plugged simply to the meter and start working automatically.

The following option boards are available:

- » Board 1: M-Bus + E/V Repetition
- » Board 2: M-Bus + 2 Water Meters pulse input
- » Board 3: GPRS Modem + E/V Repetition + M-Bus Master
- » Board 4: LON + 2 Water Meters pulse input
- » Board 5: Radio + 2 Water Meters pulse input
- » Board 6: M-Bus + 2 Water Meters pulse input + power supply by M-Bus
- » Board 7: Modbus



Join us in creating a more resourceful world. To learn more visit itron.com

While Itron strives to make the content of its marketing materials as timely and accurate as possible, Itron makes no claims, promises, or guarantees about the accuracy, completeness, or adequacy of, and expressly disclaims liability for errors and omissions in, such materials. No warranty of any kind, implied, expressed, or statutory, including but not limited to the warranties of non-infringement of third party rights, title, merchantability, and fitness for a particular purpose, is given with respect to the content of these marketing materials. © Copyright 2019 Itron. All rights reserved. HE-0006.4-EN-07.19

ITRON METERING

Allmess GmbH Am Voßberg 11 23758 Oldenburg i.H. Germany

Phone: +49 4361 625-0 +49 4361 625-250 Fax: